

# STATING SAINING ROOM POR THE LIVING ROOM





2023

#### MADE BY HAND, LOCALLY

#### Choose your wood & stain

Our furniture is available in a variety of domestic hardwoods: cherry, maples (select, brown or wormy), walnut, quarter-sawn white oak, red oak, and hickory. See information about the various wood types on the next page, and click on the Woods & Stains button on our website for an interactive stain chart that includes photos of all these wood types.

#### Choose your fabric or leather

Click on the Fabrics & Leathers button on our website to view our wide selection — or provide your own. See the price list at the back of this catalog for information on yardage for each piece.

#### **User-friendly finish**

Our furniture is finished with a conversion varnish that is water- and stain-resistant, and requires no polishing or waxing. You do, however, need to protect it from scratches and heat. On request, we also offer oil, wax, paint, and lacquer finishes. To clean, simply wipe with a soft dry or damp cloth, in the direction of the grain.

#### Our guarantee

Our furniture is designed and crafted to last for generations. We are confident in the quality of our wood products. Therefore, our warranty covers defects in workmanship and materials for two years. If a defect is found during that period, we will determine whether to repair or replace the item. If repair is deemed the best solution, Center of the World will determine whether the piece should be returned to our shop or another for repairs. Wood is a natural product that reacts to changes in humidity by expanding or contracting. If the environment is not controlled, seasonal gapping or minor checks can occur, and should be appreciated as a natural characteristic of solid wood. Indoor humidity levels in the range of 35-45% will minimize this. If furniture develops deep cracks, and humidity in the home is controlled, the item will be repaired at no cost. Customers should inspect furniture upon receipt and refuse delivery if a defect is discovered. If a defect is discovered later in the warranty period, the customer should return the piece for repair or replacement. Upon completion of the repair, Center of the World will return the item, at no expense to the customer.

#### Our commitment to the environment

We use sustainably harvested, local hardwoods, which have been endorsed by the USDA as a preferred green building material, and have been certified as a Green America Approved Business.

#### Our commitment to the community

Center of the World Woodshop has an active role in the community — we sponsor, support and organize numerous fund-raising events to support New Troy's Community Center, providing hundreds of staff hours and leadership every year since the Center's inception.



269-469-5687 • www.centeroftheworld.net

#### It's in the details

And the details are all about strength and durability. Most of our chairs have mortise and tenon joinery. In the few styles where this is not possible, joints are both screwed and glued. The result is a chair you can count on. Where applicable, inlays are optional. And our finishes are applied by hand.

#### Ready to place an order?

A 50% deposit will get us started, with the balance due on completion. Our turnaround is about 12 weeks, not including delivery.

#### Blanket-Wrapped\* Shipping

We personally deliver to locations within a 100-mile radius of our southwest Michigan shop. For most other destinations within the continental United States, we contract with Ukay Furniture Delivery. Ukay trucks pass through our region every 2-3 weeks; time to delivery is 2-5 weeks (Montana, Wyoming, N. & S. Dakota, Nebraska, and Iowa are serviced less frequently). Delivery fees are determined by Ukay based on distance, value, and size of the shipment. When Ukay handles a delivery, our customers pay exactly what Ukay charges us. We do not profit from deliveries. \*Deliveries to Hawaii or Alaska must be crated.

#### **Ouestions?**

Contact us: 269-469-5687 or info@centeroftheworld.net

#### WOODS & STAINS

We use hardwoods that are sustainably harvested in our region of the country. Domestic hardwoods have been endorsed by the USDA as a preferred green building material, due to responsible harvesting methods practiced by the American hardwood industry, as well as minimal transportation requirements, particularly compared to imported woods.

Even though these are all considered hardwoods, they have a wide range of characteristics based on:

- **Hardness** Woods are ranked according to their Janka Hardness Rating. This is a measure of the force required to embed a 0.444-in. steel ball 0.222-in. into the wood. The higher the Janka score, the harder the species.
- **Grain** Some woods, such as oak and elm have a porous, highly textured grain that you can actually feel. Others, such as cherry and maple, have a closed, tight grain, giving a smooth look and feel.
- **Color** Some woods have a very light or white grain, others are reddish or brown, some a mix.

#### About swelling, shrinking, and warping

Wood is a living material that will react to swings of temperature and humidity. To help prevent problems, we provide customers with a Furniture Care Guide that includes recommended humidity and temperature ranges. To minimize potential problems, read and follow our quidelines.

#### Before you ask to see stain samples

Visit the online interactive wood & stain color chart on our website. Then order sample(s) on the wood(s) of your choice (\$5 per sample)





269-469-5687 www.centeroftheworld.net

#### **Gray Elm**

Unique grain, varying from straight to a lively or wooly, almost herringbone-like texture. Depending on your choice of stain, gray elm can really pop with drama — for instance, when stained with Michaels Cherry. Without a stain, elm appears bland, so we don't recommend it.

Janka rating: 830

#### **Brown Maple**

Sometimes referred to as soft maple. About 25% softer than select hard maple, it takes a stain better than its harder cousin. A frequent choice of people who want a look similar to stained cherry, but without the higher cost. Janka rating: 950

#### Cherry

Particularly beautiful, fine-grained, naturally orange-brown to mahogany. Sap wood (nearer to the bark) is much paler, increasing the wood's character. Cherry darkens as it ages, as a result of exposure to UV rays (think of the patina as cherry's suntan). Therefore, for the first few months of a cherry table's life, we advise customers to avoid leaving anything on top for an extended period, as doing so could result in a light spot. If this happens, however, no worries. Simply remove the item that was blocking the light and the color will soon even out. Janka rating: 950

#### Walnut

Stunningly beautiful, fine-grained, chocolate-brown, and relatively lightweight. The finest of hardwoods for furniture. We rarely choose to stain walnut, as the wood is naturally rich with color. Our most expensive wood.

Janka rating: 1010

#### Red Oak

Often referred to simply as "oak." Highly textured, with a wide, open, flowing grain. Run your hand across a finished red oak table and you can feel the grain. Very porous, so takes stain very well.

Janka rating: 1290

#### **Quarter-Sawn White Oak**

Naturally beige. Due to its porous nature, takes stain very well. Very dense, so heavy. Grain has outstanding wavy and ray-flake patterns. Resists rotting and warping, so is highly desirable in areas with high humidity. "Quarter-sawn" means the tree's growth rings are approximately perpendicular to the board's broad face, which is achieved by quartering the log before cutting it into boards. This specialized technique makes it a more expensive wood. Janka rating: 1360

#### **Select Maple**

Also sometimes called "hard maple." Hard, dense, fine-grained, and light-colored. Highly valued for furniture and cutting boards. Extremely tight grain inhibits absorption of stains, so staining is not recommended. Best with a clear varnish, allowing the pristine beauty of the wood to shine. As it ages, will slowly deepen in color, from very pale to soft gold. Janka rating: 1450

#### Hickory


Variegated color patterns run the gamut from near-white to dark brown. A stunning wood that requires a skilled eye and hand, as its wild changes in grain direction are extremely difficult to work with. A very hard wood.

Janka rating: 1820.

Model #	Item	Photo	Price		Мo
063	Arapaho Glider	55	70		101
065	Arapaho Rocker	55	70		910
720	Arch Arm Panel Glider, chair	1	57	_	921
722	Arch Arm Panel Ottoman, gliding 22" w	1	57		925
710	Arch Arm Slat Glider, chair	1	57		940
712	Arch Arm Slat Ottoman, gliding, 22"w	1	57		924
410	Arch Arm Slat Chair, Morris	7	55		960
760	Arch Arm Slat Chair, Rocker	48	58		929
750	Arch Arm Slat Chair, Stationary	4	58		922
801	Arch Arm Wide Slat Chair, Stationary	5	59		930
440	Arch Arm Panel Chair, Morris	7	55	_	923
765	Arch Arm Panel Chair, Rocker	not shown	58		935
460	Arch Arm Morris Footstool 20"w	7	55		912
470	Arch Arm Panel Morris Footstool 20"w	7	55		261
732	Arch Slat Gliding Loveseat Ottoman, 44"w	2	57		264
730	Arch Arm Slat Loveseat, Gliding	2	57		264
740	Arch Arm Panel Loveseat, Gliding	not shown	58	_	262
742	Arch Arm Panel Loveseat Ottoman, gliding	not shown	58		263
802	Arch Arm Wide Slat Loveseat	5	59	_	105
803	Arch Arm Wide Slat Sofa	6	59		375
320	Atwater Morris Panel Chair	8	54		376
360	Atwater Morris Panel Footstool 20"w	8	54		377
301	Atwater Morris Slat Chair	8	54		540
350	Atwater Morris Slat Footstool 20"w	8	54		501
480	Baja Morris Chair	9	55	_	241
485	Baja Morris Footstool 21" w	9	55		242
141	Case Panel Chair	30	51		243
150/151	Case Panel Footstools, 20"/36"w	30	52		201
142	Case Panel Loveseat	31	51		
143	Case Panel Sofa	32	52		202
101	Case Slat Chair	27	51		203
110/111	Case Slat Footstools, 36"/20"w	27	51		265
102	Case Slat Loveseat	28	51		820
103	Case Slat Sofa	29	51		821
098	Grove Rocker	53	70		822
097	Grover Rocker, Jumbo	53	70		213
615	Horizon Panel Recliner	11	56		213
620	Horizon Panel Reclining Loveseat	12	56		
660	Horizon Panel Reclining Sofa	13	57		
600	Horizon Slat Recliner	14	56	_	
601	Horizon Slat Reclining Loveseat	15	56		
640	Horizon Slat Reclining Sofa	16	56		

Model #	ltem	Photo	Price
101DE	Johnson Rocker	54	70
910	Kelley Chair, Gliding	3	60
921	Kelley Chair, Stationary	33	60
925	Kelley Chair, Recliner	17	60
940	Kelley Chair, Morris	19	61
924	Kelley Footstool 25"w	33	60
960	Kelley Chair, Rocker	49	61
929	Kelley Chair, Wallhugging Recliner	18	61
922	Kelley Loveseat	34	60
930	Kelley Loveseat, Reclining	20	61
923	Kelley Sofa	35	60
935	Kelly Sofa, Reclining	21	61
912	Kelley Gliding Ottoman	3	60
261	Martina Chair	24	53
264	Martina Footstool	24	53
264-42	Martina Footstool 42.5"w	24	53
262	Martina Loveseat	25	53
263	Martina Sofa	26	53
105DE	Muir Rocker	54	70
375	Paragon Chair	38	54
376	Paragon Loveseat	36	54
377	Paragon Sofa	37	54
540	Prairie Panel Recliner	22	56
501	Prairie Slat Recliner	23	56
241	Sage Panel Chair	38	52
242	Sage Panel Loveseat	39	53
243	Sage Panel Sofa	40	53
201	Sage Slat Chair	41	52
	(shown with Case Slat Footstool)	29	51
202	Sage Slat Loveseat	42	53
203	Sage Slat Sofa	43	53
265	Sonoran Chair	10	54
820	Stirling Chair	44	59
821	Stirling Loveseat	44	59
822	Stirling Sofa	45	59
213S	Throw cushion, small	not shown	62
213L	Throw cushion, large	not shown	62

### Options and Accessories



Motorized mechanism



Webbridge coil spring construction is optional in some pieces and standard in others



Power option available in some pieces



Throw Cushions:  $2135 - 13 \times 13$  small pillow  $213P - 17 \times 17$  large pillow

Available in all fabrics and leathers



# Arch Arm Gliders & Gliding Ottomans





Arch Arm Panel Glider (#720) & Ottoman (#722)

Arch Arm Slat Glider (#710) & Ottoman (#712)

Measurements, both styles: Glider 32" w x 28" d x 41" h Ottoman 22" w x 20" d x 16" h





730 Loveseat: 54"w x 34"d x 41"h Seat dimensions: 44"w x 18.5"d x 18.5"h

732 Footstool:  $44"w \times 19.5"d \times 16"h$ 

Available but not shown: 740 Panel Loveseat 742 Panel Footstool



910 Chair  $2"w \times 34"d \times 41"h$ Seat dimensions:  $22"w \times 18.5"d \times 18.5"h$ 

912 Footstool 22"w x 20"d x 15.5"h







# Arch Arm Stationary Chair



Model# 750 32" w x 34" d x 41" h

Shown in quarter-sawn white oak with Michaels Cherry stain



### Arch Arm Wide Slat Loveseat & Chair



802 Loveseat: 54.5"w × 38:d × 38.5"h Seat dimensions: 45"w × 21.5"d × 18.5"h

Springs are standard

801 Chair: 32"w x 38"d x 38.5"h Seat dimensions: 22.5"w x 21.5"d x 18.5"h

Springs are standard





# Arch Arm Wide Slat Sofa

803 Sofa: 77"w x 38"d x 38.5"h Seat dimensions: 67.5"w x 21.5"d x 18.5"h

Springs are standard





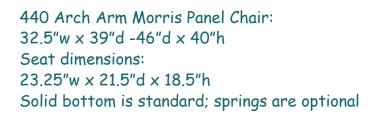


### Arch Arm Morris Chair & Footstools



410 Arch Arm Morris Slat Chair:  $32.5\text{"w} \times 39\text{" to }46\text{"d} \times 40\text{"h}$  Seat dimensions:  $23.25\text{"w} \times 21.5\text{"d} \times 18.5\text{"h}$  Solid bottom is standard; springs are optional

460 Footstool: 20"w x 16"d x 14.5"h



470 Footstool: 20"w  $\times$  16"d  $\times$  14.5"h





### Atwater Morris Recliners & Footstools



301 Atwater Morris Slat chair:  $32.5\text{"w} \times 39\text{"to }46\text{"d} \times 40\text{"h}$  Seat dimensions:  $23.25\text{"w} \times 20.5\text{"d} \times 18.5\text{"h}$  Solid bottom is standard; springs are optional

350 Footstool: 20"w  $\times$  16"d  $\times$  14.5"h

320 Atwater Morris Panel chair: 32.5"w  $\times$  39" to 46"d  $\times$  40"h Seat dimensions: 23.25"w  $\times$  20.5"d  $\times$  18.5"h Solid bottom is standard; springs are optional

360 Footstool: 20"w  $\times$  16"d  $\times$  14.5"h





8

### Baja Morris Chair & Footstool



Chair Model #480:

37.5"w x 37"d (47" reclined) x 39"h

Seat dimensions: 23.25"w x 20.5"d x 18.5"h



Footstool Model #485: 20.75"w × 16"d × 14.5"h





# Sonoran Chair



Model #265 29"w x 33"d x 32.5"h Seat dimensions: 23.75"w x 21"d x 18.5"h





### Horizon Panel Recliner



Model #615 36.5"w  $\times$  37"d  $\times$  40.5"h Seat dimensions: 27"w  $\times$  20"d  $\times$  19.5"h

Wallhugging mechanism Springs are standard Power option available







Model #620 62.5"w × 37"d × 40.5"h

Seat dimensions:  $53\text{"w} \times 20\text{"d} \times 19.5\text{"h}$ 

Wallhugging mechanism Springs are standard Power option available



# Horizon Panel Recliner Sofa



Model 660:
87.75"w x 37"d x 40.5"h
Seat dimensions:
79"w x 20"d x 19.5"h
Wallhugging mechanism
Springs are standard
Both ends recline, middle is stationary
Power option available



### Horizon Slat Recliner



Model #600  $36.5\text{"w} \times 37\text{"d} \times 40.5\text{"h}$  Seat dimensions:  $27\text{"w} \times 20\text{"d} \times 19.5\text{"h}$  Wallhugging mechanism is standard Springs are standard Power option available





### Horizon Slat Recliner Loveseat



Model #601
62.5"w x 37"d x 40.5"h
Seat dimensions: 53"w x 20"d x 19.5"h
Wallhugging mechanism is standard
Springs are standard
Power option available







Model #640 87.75"w × 37"d × 40.5"h Seat dimensions:  $79\text{"w} \times 20\text{"d} \times 19.5\text{"h}$ Wallhugging mechanism is standard Springs are standard Both ends recline, middle is stationary Power option available



# Kelley Recliner



Model #925  $33"w \times 38"d \times 41"h$ 

Seat dimensions: 23.5"w  $\times 21$ "d  $\times 19.5$ "h

Springs are standard





# Kelley Wallhugging Recliner



Model #929  $36.5\text{"w} \times 37\text{"d} \times 40.5\text{"h}$  Seat dimensions:  $27\text{"w} \times 20\text{"d} \times 19.5\text{"h}$  Wallhugging mechanism is standard Springs are standard Power option available





### Kelley Morris Chair



Measurements:

940 Chair - 33.5"w  $\times$  39"d - 48"d  $\times$  40.75"h Seat dimensions: 23.25"w  $\times$  21.5"d  $\times$  18.5"h

924 Footstool: 24.75"w x 17.5"d x 14.5"h

Springs standard









Measurements:62.5"w  $\times$  38.5"d  $\times$  40"h Seat dimensions: 53"w  $\times$  20"d  $\times$  19.5"h

Wallhugging mechanism:(springs standard)
\* Power option available

Model #930



# Kelley Sofa Recliner




Measurements: 87.75"w  $\times$  38.5"d  $\times$  40"h Seat dimensions: 79"w  $\times$  20"d  $\times$  19.5"h

Wallhugging mechanism: (spring standard)
Both ends recline, middle is stationary
\* Power option available

935






Measurements:  $32.5\text{"w} \times 38\text{"d} \times 40\text{"h}$ Seat dimensions:  $23.5\text{"w} \times 21\text{"d} \times 19.5\text{"h}$ 

Springs standard
\*Power option available

Model #540





Model #501:

32.5"w  $\times$  38"d  $\times$ 40"h Springs are standard







Chair Model #261: 28"w x 33.5"d x 32"h

Seat dimensions:  $22"w \times 21.5"d \times 17"h$ 

Footstool Model #264 21.5"w  $\times 17.5$ "d  $\times 13.5$ "h

Footstool Model #264-42: 42.5"w  $\times$  17.5"d  $\times$  13.5"h





Model #262 50"w x 33.5"d x 32"h Seat dimensions: 44"w x 21.5"d x 17"h







Model #263 72"w x 33.5"d x 32"h Seat dimensions: 66"w x 21.5"d x 17"h





Chair Model #101
42.25"w × 34.5"d × 29"h
Seat dimensions:
22"w × 20.5"d × 18.5"h
Solid bottom is standard, springs optional

Footstool Model #110: 36"w  $\times$  16"d  $\times$  14.5"h

Footstool Model #111: 20"w × 16"d × 14.5"h (not shown)







Model #102 65"w x 34.5"d x 29"h

Seat dimensions: 45"w  $\times$  20.5"d  $\times$  18.5"h Solid bottom is standard; springs optional





Model #103 84"w × 34.5"d × 29"h Seat dimensions: 64"w × 20.5"d × 18.5"h Solid bottom is standard; springs are optional





Chair Model #141
42"w x 34.5"d x 29"h
Seat dimensions: 22"w x 20.5"d x 18.5"h
Solid bottom is standard;
springs are optional

Footstool Model #151:  $20\text{"w} \times 16\text{"d} \times 14.5\text{"h}$  Footstool Model #150:  $36\text{"w} \times 16\text{"d} \times 14.5\text{"h}$  (not shown)







Model #142  $65\text{"w} \times 34.5\text{"d} \times 29\text{"h}$  Seat dimensions:  $45\text{"w} \times 20.5\text{"d} \times 18.5\text{"h}$  Solid bottom is standard; springs are optional



#### Case Panel Sofa



Model #143: 84"w  $\times$  34.5"d  $\times$  29"h Seat dimensions: 64"w  $\times$  21.5"d  $\times$  18.5"h Solid bottom is standard, springs are optional



# Kelley Stationary Chair & Footstool



Chair Model #921 43.75"w  $\times$  36"d  $\times$  34.25"h;arm:26.25" Seat dimensions: 24"w  $\times$  20.5"d  $\times$  18.5"h Springs are standard

Footstool Model #924 24.75"w x 17.5"d x 14.5"h





# Kelley Loveseat



Model #922 60.5"w x 36"d x 34.25"h Arm is 26.25"h

Seat dimensions: 41"w  $\times$  20.5"d  $\times$  18.5"h



# Kelley Sofa



Model #923: 85.5"w x 36"d x 34.25"h Arm is 26.25"h Seat dimensions: 65.75"w x 20.5"d x 18.5"



#### Paragon Loveseat & Chair



Loveseat Model #376: 66.5"w x 36.25"d x 29.5"h Seat dimensions: 45"w x 20.5"d x 18.5"h

Chair Model #375 43.75"w x 36.5"d x 29.5"h Seat dimensions: 22"w x 20.5"d x 18.5"h





# Paragon Sofa



Model #377 85.5"w  $\times$  36.25"d  $\times$  29.5"h Seat dimensions: 64"w  $\times$  20.5"d  $\times$  18.5"h Springs are standard



# Sage Panel Chair



Model #241 42.25"w x 34.5"d x 34"h Seat dimensions: 24"w x 20.5"d x 18.5"h Solid bottom is standard springs are optional



# Sage Panel Loveseat



Model #242: 59"w x 34.5"d x 34"h Seat dimensions: 41"w x 20.5"d x 18.5"h Solid bottom is standard; springs are optional







Model #243  $84"w \times 34.5"d \times 34"h$ 

Seat dimensions: 65.75"w  $\times$  20.5"d  $\times$  18.5"h Solid bottom is standard; springs are optional )





Chair Model #201
42.5"w x 34.5"d x 34"h
Seat dimensions: 24"w x 22"d x 18.5"h
Solid bottom is standard;
springs are optional

Footstool Model #110 36"w x 16"d x 14.5"h



### Sage Slat Loveseat



Model #202
59"w x 34.5"d x 34"h
Seat dimensions:
41"w x 20.5"d x 18.5"h
Solid bottom is standard;
springs are optional



# Sage Slat Sofa



Model #203: 84"w x 34.5"d x 34"h Seat dimensions: 65.75"w x 20.5"d x 18.5"h Solid bottom is standard; springs are optional



### Stirling Loveseat & Chair



Chair #820 32"w x 38"d x 38.5"h Seat dimensions: 22.5"w x 21.5"d x 18.5"h Springs are standard Loveseat #821: 54.5"w  $\times$  38"d  $\times$  38.5"h Seat dimensions: 45"w  $\times$  21.5"d  $\times$  18.5"h Spring are standard





# Stirling Sofa



Model #822 77"w  $\times$  38"d  $\times$  38.5"h Seat dimensions: 67.5"w  $\times$  21.5"d  $\times$  18.5"h Springs are standard





Model #760 32" w x 34" d x 39" h

Not shown: Panel Rocker, model #765 (see Arch Arm Morris Chair for panel style)

# Kelley Rocker



Model #960 31.5"w x 34"d x 38.5"h Seat dimensions: 22"w x 18.5"d x 18.5"h





#### Grove Rocker









Back options shown top to bottom: Flat top w/diamond inlays Flat top without inlays Arch top with diamond inlays

> Cushion options, shown left to right: Hook-on back cushion Attached padded seat Tie-on seat cushion




Rocker Model #098 (shown )  $27.5\text{"w} \times 31\text{"d} \times 48\text{"h}$  Seat:  $21\text{"w} \times 19\text{"d}$ 

#097: Jumbo Rocker (not shown)

29.5"w × 31"d × 48"h Seat: 23"w × 19"d



#### Johnson & Muir Rockers



Johnson, Model #101DE: 28"w x 31"d x 46"h Seat: 21"w x 19"d

Distance between armrests" 21.5"

Floor to wood seat: 18"


Floor to fabric or leather: 19"

Muir #105DE: 28"w x 31"d x 46"h Seat: 21"w x 19"d

Distance between armrests: 21.5"

Floor to wood seat: 18"

Floor to fabric or leather seat: 19"








Rocker, Model #065: 25"w x 31"d x 46"h Seat: 20"w x 18"d

Floor to wood seat: 16"

Floor to fabric or leather seat: 17"



Both models available with wood, fabric or leather seat Also available with cushions shown on pg. ••

Glider, Model #063: 25.5"w x 31"d x 46"h

Seat: 23"w x 18"d

Floor to wood seat: 17.5"

Floor to fabric or leather seat: 18.5"

